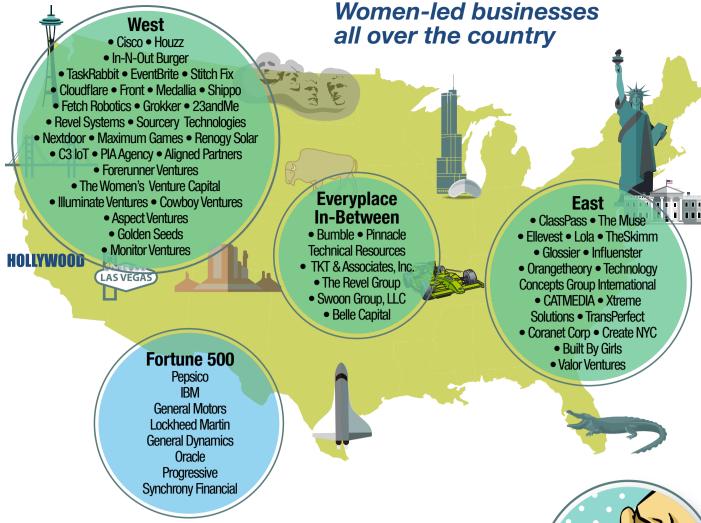
SINESS



In the last decade, the number of women-owned firms nationwide has grown by over 3.5 million, now representing 38 percent of all businesses in the United States. Source: Business Insider, Chris Matei, July 22, 2017

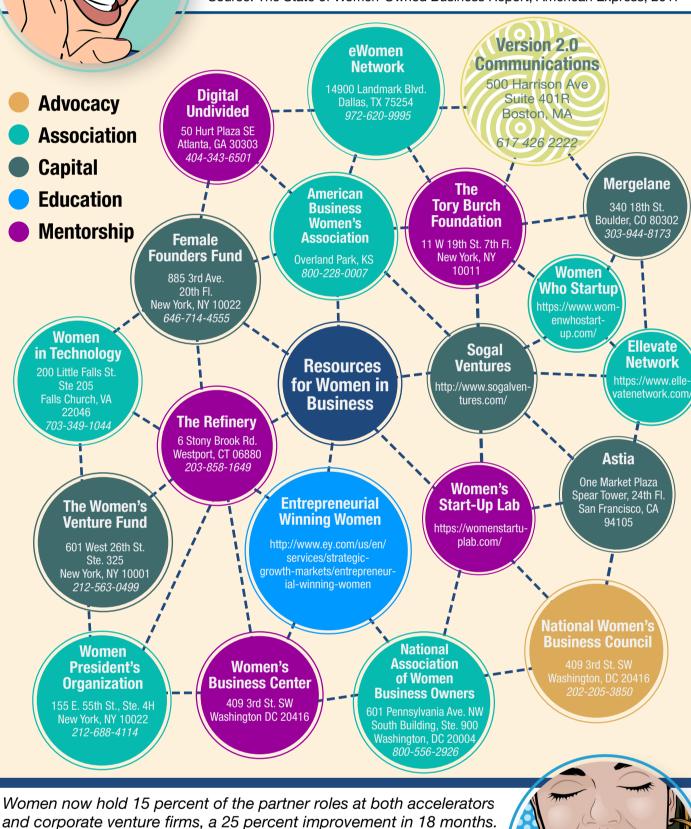




105.4% **Charlotte** 94.7% Miami 83.5% **Orlando** 75.8% **Atlanta** 74.3% **Dallas** 70.4% Houston 69.8% Las Vegas 65.2% Austin Source: Business Insider, Chris Matei, July 22, 2017

4.2 percent of total business revenues. Source: The State of Women-Owned Business Report, American Express, 2017

Women-owned businesses account for 39 percent of all U.S. firms; employ 8 percent of total private sector workforce and contribute




Women's entrepreneurship has been on the rise

Source: Tech Crunch, Gené Teare, Ned Desmond, October 4, 2017

TRENDS

in the United States for the last two decades.



Women are starting approximately 1,288 companies each day, up from 602 in 2011-2012. Source: Women Who Tech

Female CEOs in the Fortune 500



Tricia PROGRESSIVE Griffith

Geisha Williams | 🏬

Margaret Keane



Ginni Rometty

Source: Fortune, June 2017

Lynn

Marillyn Hewson

Phebe **Novakovic**

DYNAMICS

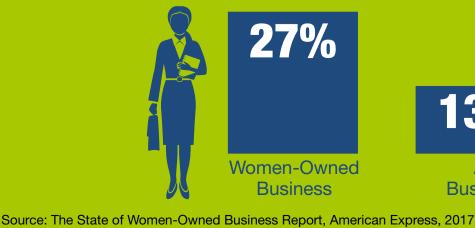
Revenues among women-owned businesses have increased by 103 percent since 1997, compared to a 114 percent increase among all U.S. firms.

Over the past two decades, the growth rate in the number of women-owned businesses generating \$500,000 - \$999,999 was

88 percent, and for those generating \$1 million+. it was 104 percent. The overall growth rate of women-owned businesses was 114 percent. Source: The State of Women-Owned Business Report, American Express, 2017



20 Years of Employment Growth



13% All

Business

